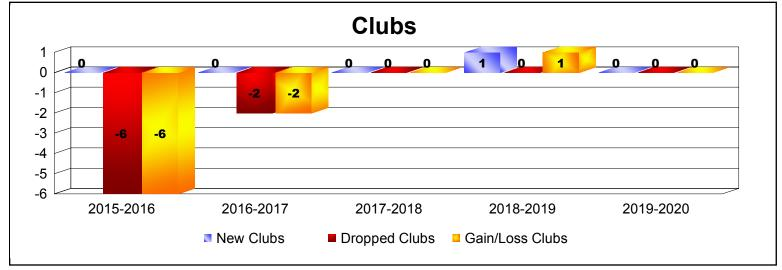
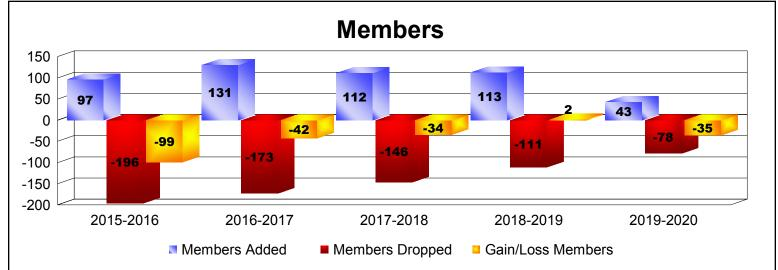
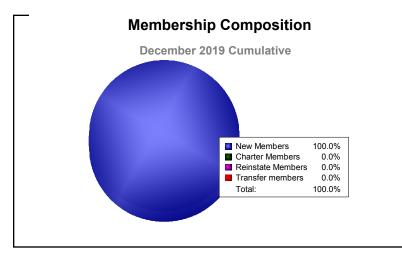
District 34 A

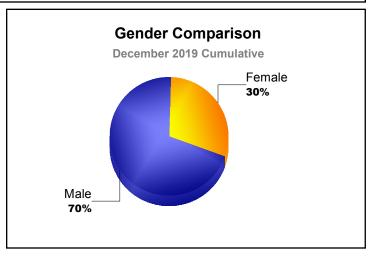
As of December 2019 Cumulative

Year	New Clubs	Dropped Clubs	Gain/ Loss Clubs	New Members	Charter Members	Reinstate Members	Transfer Members	Total Member Added	Total Members Dropped	Gain/ Loss Members
2015-2016	0	-6	-6	89	2	4	2	97	-196	-99
2016-2017	0	-2	-2	122	3	5	1	131	-173	-42
2017-2018	0	0	0	84	12	13	3	112	-146	-34
2018-2019	1	0	1	84	21	3	5	113	-111	2
2019-2020	0	0	0	43	0	0	0	43	-78	-35
Average	0	-2	-1	84	8	5	2	99	-141	-42









MBR0065 Page 1 of 1 1/6/2020 4:33:56AM